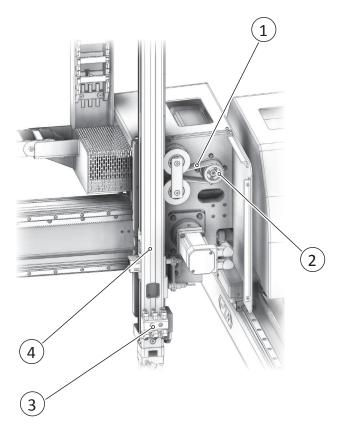


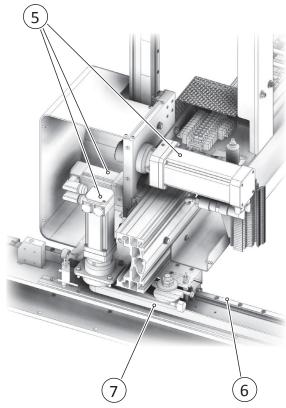
			Transverse axis	Vertical axis	Extraction axis	SCP control panel
Working stroke	mm (in)	S7-S	1600 (62.99")	1000 (39.37")	450 (17.71")	Easy positioning teaching
		S7-L	2000 (78.73")	1000 (39.37")	450 (17.71")	Standard palletizing program
Max speed	m/s (in/sec)		1,8 (70.86)	3 (118.10)	1 (39.37)	Runs up to 10 parallel programs
Gripper unit overturning (pneumatic)			90°			Controls up to 6 axis, with synchro movements
Wrist swivel	(pneum	atic)	0°- 90°/0°-180° (Optional)			Storage for 100 programs
Vacuum circuit			N°1 12 l/min (0.42 cubic ft/min)			User definible safe working areas (8 in total)
Pneumatic circuit			1			Multiple passwords allow customized protection levels
Max applicable weight			5 kg (11 Lbs.)			Immediate switching between 2 languages, multiple language available
Power supply			3x400-480 Vac TN 2 kW			Program backup/restore via USB
Air supply			6 bar 600 kPa (90 PSI)			Control monitors system conditions and maintenance status
Suitable injection mould	70-250 ton (175-275 US TONS)			Expandable and remotable I/O		
Special strokes and devices available on request					Remote assistance via ethernet available on request	

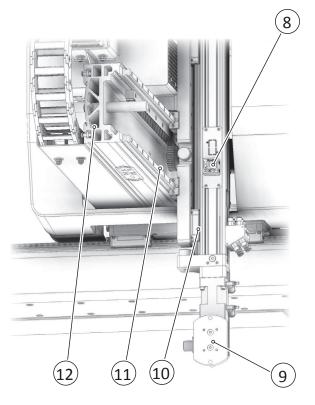


SMASTITE OF THE PROPERTY OF TH

57







- 1. Y axis high power belt
- low maintenance and accurate belt transmission
- 3. easy connection for pneumatic utility
- 4. special aluminum designed for high stiffness
- 5. brushless motor
- 6. Z axis high-precision guiding system with sliding block on prismatic guides
- 7. Zaxis high power belt
- 8. analogic measuring vacuum, programmable from keyboard
- 9. 90° pneumatic overturning
- 10. Y axis high-precision guiding system with sliding block on prismatic guides
- 11. X axis high-precision guiding system with sliding block on prismatic guides
- 12. special aluminum designed for high stiffness



Roboline S.r.l. Via Lombardia, 30 20060 Vignate (MI) Italia Tel: +39-02-9593981 Fax: +39-02-95021275 www.roboline.it info@roboline.it